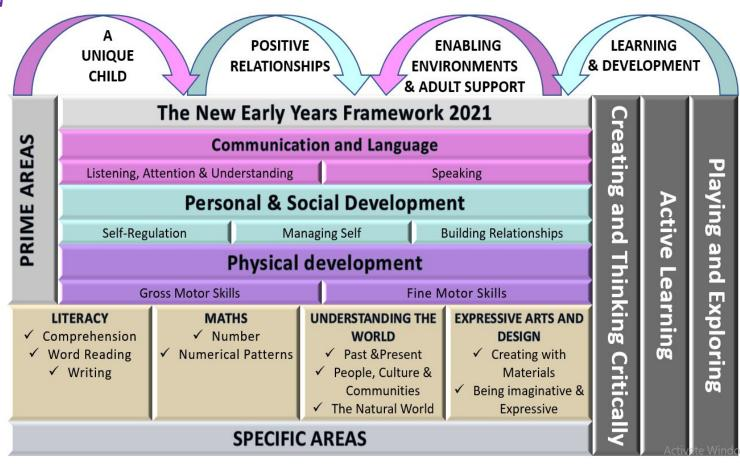


Our school motto is: To grow in knowledge, love, and walk in the footsteps of Jesus.

Our School values are: Faithful, Ambitious and Empowered.


At Ss. Peter and Paul we believe that every child deserves the best possible start in life and the support that enables them to fulfil their potential. In partnership with parents and carers, we enable the children to begin the process of becoming active learners for life.

"At St Peter and St Paul's RC Primary School, we provide our children with opportunities to develop all seven areas of the curriculum through both our indoor and outdoor provision. We want the children to feel safe and secure at all times and ensure that our safeguarding procedures are rigorous and kept up to date. Communication is important to us and we greatly value the relationship that we develop with parents throughout this vital year."



	AUTUMN 1	AUTUMN 2	SPRING 1	SPRING 2	SUMMER 1	SUMMER 2
OVERARCHING	ALL ABOUT ME!	FESTIVALS AND CELEBRATIONS!	WINTER WONDERLAND!	WATCH ME GROW!	AMAZING ANIMALS!	SUMMER TIME!
THEMES NB: THESE THEMES MAY BE ADAPTED AT VARIOUS POINTS TO ALLOW FOR CHILDREN'S INTERESTS TO FLOW THROUGH THE PROVISION	 Starting school My new class My likes and dislikes My family Emotions Senses Being a good friend Harvest festival Other faiths Intro to Autumn 	Autumn Staying safe - Fire safety/bonfire night Road Safety Week Space Celebrations: Bonfire Night, Hanukkah, Advent & Christmas The Nativity	 Polar regions Climates – cold places Penguins Freezing/Melting Ice & Snow Winter Epiphany RSPB Big schools bird watch Chinese New Year Valentines Day Mental health week 	 Plants & Flowers Weather / seasons The great outdoors Planting seeds Traditional Tales Animal Life Cycle Growing – themselves, plants & animals How have I changed? Human body/teeth Easter 	 Summer Safari Animals from around the world Maps Climates – hot places Animal arts and crafts Animal Patterns Minibeasts / habitats Life cycles Animal arts and crafts Night and Day animals Mini Beasts 	 Under the sea Off on holiday / clothes Where in the world shall we visit? Send me a postcard! Marine life Seaside in the past Compare: Now and then! Reduce, Reuse, Recycle Seaside art
'WOW' MOMENTS & ENRICHMENT EVENTS	Autumn Trail Welcome assembly Diwali workshop w/c 12th November PTA Coffee Morning Harvest Time Meeting school staff - visits from and to school staff	Autumn Trail/ Winter Trail Bonfire Night Christmas Time & Nativity Hannukah Remembrance day Nursery Rhyme week Visit from Fire Brigade Visit from Police Road Safety Children in Need Anti-Bullying Week Advent assemblies, Advent Prayer Trail and visit to the crib	Winter Trail Hanukah Visit to the crib- Epiphany History Week Christmas jumper day National storytelling week Food tasting, different cultures- Chinese new year. Children's mental week Random acts of kindness week Begin visits to the local library	Spring Trail Live chick eggs Frogspawn, or Butterflies World Book Day Planting seeds Easter time Weather experiments Weather Forecast videos Nature Scavenger Hunt British Science week Red nose day Mother's Day Easter Egg Hunt Shrove Tuesday/ Pancake Tuesday Walk to the park / picnic	Eygptians Map work - Find the Animals / plan own zoo National walking month Chester Zoo Trip/ Farm Trip Exotic Fruit tasting — linked to Handa's Surprise	Summer Trail Father's Day Visit to the beach Children's Art week Child Safety week Sports Day

	AUTUMN 1	AUTUMN 2	SPRING 1	SPRING 2	SUMMER 1	SUMMER 2	
OVERARCHING THEMES	ALL ABOUT ME!	FESTIVALS AND CELEBRATIONS	ONDERFUL WINTER!	WATCH ME GROW!	AMAZING ANIMALS!	SUMMER TIME!	
	CHADACTEDICTICS OF EFFECTIVE LEADNING						



CHARACTERISTICS OF EFFECTIVE LEARNING

COEL advocate that in planning and guiding children's activities, practitioners must reflect on the different ways that children learn, and then reflect these in their practice. A child's individual learning characteristic will determine the way they respond to both the teaching and learning taking place in the environment. The three characteristics of effective teaching and learning identified by the EYFS are:

Playing and exploring: - children investigate and experience things, and 'have a go'.

- What areas/activities is the child drawn to?
- Do they prefer to work in a group/alone?
- Do they initiate activities/experiences themselves or join in existing ones?
- Do they think aloud describing what they do?

Active learning: - children concentrate and keep on trying if they encounter difficulties, and enjoy achievements.

Creating and thinking critically: -. children have and develop their own ideas, make links between ideas, and develop strategies for doing things.



Unique Child: Every child is a unique child who is constantly learning and can be resilient, capable, confident and self-assured.

Positive Relationships: Children learn to be strong and independent through positive relationships.

Enabling environments: Children learn and develop well in enabling environments, in which their experiences respond to their individual needs and there is a strong partnership between practitioners and parents and carers.

Learning and Development: Children develop and learn in different ways. The statutory framework covers the education and care of all children in early years provision, including children with special educational needs and disabilities. Practitioners teach children by ensuring challenging, playful opportunities across the prime (Communication and Language, Personal, Social and Emotional Development and Physical Development) and specific (Literacy, Mathematics, Understanding the World and Expressive Arts and Design) areas of learning and development.

OVER
ARCHING
PRINCIPLES

PLAY: At Ss. Peter & Paul Primary School, we understand that children learn best when they are absorbed, interested and active. We understand that active learning involves other children, adults, objects, ideas, stimuli and events that aim to engage and involve children for sustained periods. We believe that Early Years education should be as practical as possible and therefore, we are proud that our EYFS setting has an underlying ethos of 'Learning through play. PLAY is essential for children's development across all areas. Play builds on children's confidence as they learn to explore, to relate to others around them and develop relationships, set their own goals and solve problems. Children learn by leading their own play and by taking part in play which is guided by adults.'

We will ensure that all children learn and develop well and are kept healthy and safe at ALL times.

AUTUMN 1	AUTUMN 2	SPRING 1	SPRING 2	SUMMER 1	SUMMER 2
ALL ABOUT ME!	FESTIVALS AND CELEBRATIONS	WONDERFUL WINTER!	P WATCH ME GROW!	AMAZING ANIMALS!	SUMMER TIME!
 My Ocean is Blue by Doreen Lebeuf Muddypaws goes to School by Peter Bently Dear Greenpeace by Simon James Rosie's First Day at School by Rosemary Stones The Rainbow Fish by Marcus Pfister Goat goes to Playgroup by Julia Donaldson 	 Sammy Spider's First Hanukkah (Sammy Spider's First Books) by Sylvia Rouss The Story of Diwali by Katie Daynes Light the Lights! A Story about Celebrating Hanukkah and Christmas by Margaret Moorman The Christmas story/Nativity Astro Girl by Ken Wilson-Max Room on the Broom by Julia Donaldson 	 Mr Wolf's Pancakes by Jan Fearnley Pancakes, Pancakes by Eric Carle Lanterns and Firecrackers: A Chinese New Year Story by Jonny Zucker The Jolly postman by Janet and Allan Ahlberg Little Red riding Hood The three little pigs Katie and the starry night by James Mayhew Say Hello to the Snowy animals! By Ian Whybrow 	 We're Going on an Egg Hunt by Martha Mumford Jack and the beanstalk Oliver's Vegetables by Alison Bartlett and Vivian French The tiny seed by Eric Carle Katie and the Sunflowers by James Mayhew Sam plants a sunflower by Kate Petty A range of non fiction books on plants and lifecycles. 	 Rumble in the jungle by Giles Andreae A range of animal non fiction books The very hungry caterpillar by Eric Carle Aghh Spider! The tiger who came to tea by Judith Kerr The snail and the Whale by Julia Donaldson A range of non fiction books about lifecycles of animals. What the Ladybird heard by Julia Donaldson 	 Lighthouse Keeper's lunch by David Armitage and Ronda Armitage Under the sea- non fiction Tiddler by Julia Dolandson Sharing a shell by Julia Donaldson Commotion in the Ocean by Giles Andrea Fidgety Fish by Paul Bright & Ruth Galloway What the Ladybird heard at the seaside by Julia Donaldson
	ALL ABOUT ME! My Ocean is Blue by Doreen Lebeuf Muddypaws goes to School by Peter Bently Dear Greenpeace by Simon James Rosie's First Day at School by Rosemary Stones The Rainbow Fish by Marcus Pfister Goat goes to Playgroup by	ALL ABOUT ME! Sammy Spider's First Hanukkah (Sammy Spider's First Books) by Sylvia Rouss Dear Greenpeace by Simon James Rosie's First Day at School by Rosemary Stones The Rainbow Fish by Marcus Pfister Goat goes to Playgroup by Julia Donaldson FESTIVALS AND CELEBRATIONS Sammy Spider's First Hanukkah (Sammy Spider's First Books) by Sylvia Rouss The Story of Diwali by Katie Daynes Light the Lights! A Story about Celebrating Hanukkah and Christmas by Margaret Moorman The Christmas story/Nativity Astro Girl by Ken Wilson-Max Room on the Broom by	 ALL ABOUT ME!	**My Ocean is Blue by Doreen Lebeuf** **Muddypaws goes to School by Peter Bently** **Dear Greenpeace by Simon James** **Rosie's First Day at School by Rosemary Stones** **The Rainbow Fish by Marcus Pfister Goat goes to Playgroup by Julia Donaldson** **The Christmas story/Nativity** **Astro Girl by Ken Wilson-Max** **Room on the Broom by** **Muddypaws goes to Sammy Spider's First Hanukkah (Sammy Spider's First Books) by Sylvia Rouss* **Arrow Wonderful Winter!* **We're Going on an Egg Hunt by Martha Mumford* **Jack and the beanstalk** **Oliver's Vegetables by Alison Bartlett and Vivian French* **The Light the Lights! A Story about Celebrating Hanukkah and Christmas by Margaret Moorman* **The Christmas story/Nativity* **Astro Girl by Ken Wilson-Max** **Room on the Broom by** **Wonderful Winter!* **Mr Wolf's Pancakes by Jan Fearnley* **Dancakes, Pancakes by Jan Fearnley* **Dancakes, Pancakes by Jan Fearnley* **Diver's Vegetables by Alison Bartlett and Vivian French* **Jack and the beanstalk* **Oliver's Vegetables by Alison Bartlett and Vivian French* **The Jolly postman by Janet and Allan Ahlberg* **Little Red riding Hood* **The three little pigs* **Katie and the starry night by James Mayhew* **Sam plants a sunflower by Kate Petty* **A range of non fiction books on plants and lifecycles.*	**My Ocean is Blue by Doreen Lebeuf Muddypaws goes to School by Peter Bently Dear Greenpeace by Simon James ** Rosie's First Day at School by Rosemary Stones ** The Rainbow Fish by Marcus Pfister ** Goat goes to Playgroup by Julia Donaldson ** Astro Girl by Ken Wilson-Max ** Room on the Broom by Britana Blue by Junit Broom an Egg Hunt by Martha Mumford Jack and the beanstalk to Oliver's Vegetables by Alison Bartlett and Vivian French ** Carle Carle Carle Sup Jonny Zucker Story By Jonny Zucker Carle Sup Jonny Zucker Carle Sup Jonny Zucker Story By Jonny Zucker Story By Jonny Zucker Story By Jonny Zucker Story By Jonny Zucker Carle Sup Jonny Zucker Story By Jonny Zucker Story By Jonny Zucker Carle Story By Jonny Zucker By Jonny Zucker By Hunt by Walrah Aumford Jack and the beanstalk Story Alison Bartlett and Vivian French Story

	AUTUMN 1	AUTUMN 2	SPRING 1	SPRING 2	SUMMER 1	SUMMER 2		
Overarching Themes	ALL ABOUT ME!	FESTIVALS AND CELEBRATIONS!	WONDERFUL WINTER!	WATCH ME GROW!	AMAZING ANIMALS!	SUMMER TIME!		
PARENTAL Involvement	Staggered Start An effective and comprehensive transition period to support children and their families. PTA coffee Morning Wow Moments- Tapestry Parents Evening Occupations Visitors Meet the Head Teacher	Wow Moments- Tapestry Nativity Parent workshops to help parents understand how they can support their child's learning; • Maths workshop • Phonics workshop Bedtime read Occupations Visitors Advent Assemblies Advent Prayer Trail	Wow Moments - Tapestry Parents Evening Occupations Visitors Library Trips	Wow Moments- Tapestry Occupations Visitors Lenten assemblies Lent prayer trail	Wow Moments Occupations Visitors Library Trips	Wow Moments Occupations Visitors Sponsored walk Graduation assembley		
TAPESTRY PARTNERSHIP	We use Tapestry to begin to build a positive relationship with adults. Tapestry forms a large part of our Transition process, as an information sharing platform but also a resource where we can share messages from the staff to the parents and parents to staff Once the children begin school in September, we use Tapestry to share messages and photographs with parents, especially to build a supportive relationship as children settle into their new class. Each week the Flamingo Class round-up of the week is posted which includes a message to parents regarding what children have learnt during the week and what is planned for the following week, this is accompanied by lots of photographs of the children from the week.							

'Working in partnership with parents, carers and families is a key part of the Early Years Foundation Stage (EYFS). Parental involvement in how children learn, what their early experiences are and their development helps practitioners plan for effective learning throughout the early years.'

It is important for parents and early years settings to have a strong and respectful partnership. This sets the scene for children to thrive in the early years.

		EAKLY TEAKS LY	UING TEKIN TEA	4IV 23-24						
	AUTUMN 1	AUTUMN 2	SPRING 1	SPRING 2	SUMMER 1	SUMMER 2				
OVERARCHING THEMES	ALL ABOUT ME!	FESTIVALS AND CELEBRATIONS!	WONDERFUL WINTER!	WATCH ME GROW!	AMAZING ANIMALS!	SUMMER TIME!				
CORE VALUES & BRITISH VALUES		Mutual respect We are all unique. We respect differences between different people and their beliefs in our community, in this country and all around the world. All cultures are earned, respected, and celebrated. We will celebrate and learn about a range of celebrations and festivals from a range of faiths throughout the year, teaching respect for others beliefs.								
FUNDAMENTAL BRITISH VALUES UNDERPIN WHAT IT IS TO BE A CITIZEN IN A MODERN AND DIVERSE GREAT BRITAIN VALUING OUR COMMUNITY	those without faith. We will participate in a range of cultural and religious celebrations throughout the year to develop children's tolerance for others and enco									
AND CELEBRATING DIVERSITY OF THE UK. FUNDAMENTAL BRITISH VALUES ARE NOT EXCLUSIVE TO BEING BRITISH AND ARE SHARED BY OTHER DEMOCRATIC COUNTRIES. Rule of law We all know that we have rules at school that we must follow. We know who to talk to if we do not feel safe. We know right from wrong. We recognise accountable for our actions. We must work together as a team when it is necessary. We will introduce the children to the classroom rules and give them helping them to create a classroom display. We will use positive praise and classroom behavior systems to encourage children's understanding of right.										
THESE WILL MIRROR THE PRINCIPLES AND VALUES OF OUR SCHOOL & BRITISH VALUES.	_	Individual liberty We all have the right to have our own views. We are all respected as individuals. We feel safe to have a go at new activities. We understand and celebrate the fact that everyone is different. Our first topic is All about Me where we will celebrate our differences, what makes us individually special and respect for our differences.								
WE WILL 'DIP IN AND OUT OF EACH	We all have the right to be lis	tened to. We respect everyor	Demo ne and we value their dif	•	s. We have the opportunity to p	play with who we want to				

OUR SCHOOL VALUES

AREA' EACH TERM AS AND WHEN WE

NEED TO.

Faithful, ambitious and Empowered

play with. We listen with intrigue and value and respect the opinions of others. Each day the children will vote for a class story and the story with the most votes will

be read at the end of each day.



	AUTUMN 1	Autumn 2	SPRING 1	SPRING 2	SUMMER 1	SUMMER 2
OVERARCHING THEMES	ALL ABOUT ME!	FESTIVALS AND CELEBRATIONS	WONDERFUL WINTER!	WATCH ME GROW!	AMAZING ANIMALS!	SUMMER TIME!

COMMUNICATION AND LANGUAGE

The development of children's spoken language underpins all seven areas of learning and development. Children's back-and-forth interactions from an early age form the foundations for language and cognitive development. The number and quality of the conversations they have with adults and peers throughout the day in a language-rich environment is crucial. By commenting on what children are interested in or doing, and echoing back what they say with new vocabulary added, practitioners will build children's language effectively. Reading frequently to children, and engaging them actively in stories, non-fiction, rhymes and poems, and then providing them with extensive opportunities to use and embed new words in a range of contexts, will give children the opportunity to thrive. Through conversation, story-telling and role play, where children share their ideas with support and modelling from their teacher, and sensitive questioning that invites them to elaborate, children become comfortable using a rich range of vocabulary and language structures.

C&L is developed throughout the year through high quality interactions, daily group discussions, sharing circles, PSED times, stories, singing, speech and language interventions, Literacy counts and Steps to Read units, Little wandle, EYFS productions, beat baby, assemblies and weekly interventions.

DAILY STORY TIME!

Settling in activities. Making friends. Children talking about experiences that are familiar to them. What do you want to be when you grow up? This is me! Rhyming and alliteration. Familiar Print. Sharing facts about me! Shared stories. All about me! Model talk routines through the day. For example, arriving in school: "Good morning,

how are you?"

Learn rhymes, poems and

songs – Beat Baby

Welcome to EYFS

Tell me a story!

Develop vocabulary Discovering likes/dislikes **Discovering Passions** Tell me a story - retelling stories Use new vocabulary through the day. Story language Listening and responding to stories Following instructions Takes part in discussion Understand how to listen carefully and why listening is important. Choose books that will develop their vocabulary. Learn rhymes, poems and songs – Beat aby.

Tell me why!

Using language well Asks how and why questions... **Discovering Passions** Retell a story with story language Story invention – talk it! Ask questions to find out more and to check they understand what has been said to them. Discuss events and characters in a story Engage in non-fiction texts Listen to and talk about stories to build familiarity and understanding. Learn rhymes, poems and songs – Poetry Basket

Talk it through!

Describe events in detail time connectives **Discovering Passions** Understand how to listen carefully and why listening is important. Talk about an object: "What colour is it? Where would you find it? Sustained focus when listening to a story Learn rhymes, poems and songs – Poetry Basket Engage in non-fiction texts

What happened?

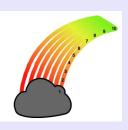
Discovering Passions Favourite animals Pets Going to the zoo Re-read some books so children learn the language necessary to talk about what is happening in each illustration and relate it to their own lives Learn rhymes, poems and songs – Poetry Basket

Time to share!

Show and tell Weekend news **Discovering Passions** Read aloud books to children that will extend their knowledge of the world and illustrate a current topic. Select books containing photographs and pictures, for example, places in different weather conditions and seasons. Learn rhymes, poems and songs - Poetry Basket

AUTUMN 2 SUMMER 1 AUTUMN 1 SPRING 1 SPRING 2 OVERARCHING WONDERFUL WATCH ME "AND CELEBRATIONS! WINTER! GROW! THEMES Children's personal, social and emotional development (PSED) is crucial for children to lead healthy and happy lives, and is fundamental to their cognitive development. PERSONAL, SOCIAL AND Underpinning their personal development are the important attachments that shape their social world. Strong, warm and supportive relationships with adults enable children to learn how to understand their own feelings and those of others. Children should be supported to manage emotions, develop a positive sense of self, set themselves simple EMOTIONAL goals, have confidence in their own abilities, to persist and wait for what they want and direct attention as necessary. Through adult modelling and guidance, they will learn how to look after their bodies, including healthy eating, and manage personal needs independently. Through supported interaction with other children, they learn how to make good DEVELOPMENT friendships, co-operate and resolve conflicts peaceably. These attributes will provide a secure platform from which children can achieve at school and in later life. Relationship and Health Education for Catholic primary Relationship and Health Education for Catholic primary schools: SELF - REGULATION schools: Module 1: Created and Loved by God **Module 2: Created to Love Others** EYFS Module One: Created and Loved by God explores the EYFS Module Two: Created to Love Others explores the individual. Rooted in the teaching that we are created by God individual's relationship with others. Building on the out of love and for love, it helps children to develop an understanding that we have been created out of love and for MANAGING SELF understanding of the importance of valuing themselves as the love, this Module explores how we take this calling into our basis for personal relationships. family, friendships and relationships, and teaches strategies for developing healthy relationships and keeping safe. Common Good. **PSHE** Making relationships **PSHE** PSHE BUILDING The world Children play co-operatively, taking turns with others. They Health and self-care Children know the importance for good healthy of physical take account of one another's ideas about how to orgainise RELATIONSHIPS exercise, and a healthy diet, and talk about ways to keep healthy their activity. They show sensitivity to others' needs and and safe. feelings, and form positive relationship with adults and

ROAR RAINBOW



other children

People and communities

Children talk about past and present events in their own lives and in the lives of family members. They know that other children don't always enjoy the same things, and are sensitive to this. They know about similarities and differences between themselves and others, and among families, communities and traditions.

Self-confidence and self-awareness

Children are confident to try new activities and say why they like some activities more than others. They are confident to speak in a familiar group, will take their ideas, and will choose the resources they need for their chosen activities. They say when they do or don't need help.

· Managing feelings and behavior

Children talk about how they and others show feelings, talk about their own and others' behavior and its consequences, and know that some behavior is unacceptable. They work as part of a group or class, and understand and follow the rules. They adjust their behavior to different situations and take changes of routine in their stride.

Relationship and Health Education for Catholic primary schools: Module 3: Created to Live in Community

SUMMER 2

EYFS Module Three: Created to Live in Community explores the individual's relationship with the wider world. Here we explore how human beings are relational by nature and are called to love others in the wider community through service, through dialogue and through working for the

Children know about similarities and differences in relation to places, objects, materials and living things. They talk about the features of their own immediate environment and how environments might vary from one another. They make observations of animals and plants and explain why some things occur, and talk about changes.

Technology

Children know the importance for good health of physical exercise and a healthy diet, and talk about ways to keep healthy and safe.

E- Safety

	AUTUMN 1	Autumn 2	SPRING 1	SPRING 2	SUMMER 1	SUMMER 2			
OVERARCHING THEMES	ALL ABOUT ME!	FESTIVALS AND CELEBRATIONS	WONDERFUL WINTER!	WATCH ME GROW!	AMAZING ANIMALS	SUMMER TIME!			
PHYSICAL DEVELOPMENT	Physical activity is vital in children's all-round development, enabling them to pursue happy, healthy and active lives . Gross and fine motor experiences develop incrementally throughout early childhood, starting with sensory explorations and the development of a child's strength, co-ordination and positional awareness through tummy time, crawling and play movement with both objects and adults. By creating games and providing opportunities for play both indoors and outdoors, adults can support children to develop their core strength, stability, balance, spatial awareness , co-ordination and agility. Gross motor skills provide the foundation for developing healthy bodies and social and emotional well-being. Fine motor control and precision helps with hand-eye co-ordination , which is later linked to early literacy . Repeated and varied opportunities to explore and play with small world activities, puzzles, arts and crafts and the practice of using small tools, with feedback and support from adults, allow children to develop proficiency, control and confidence .								
FINE MOTOR DAILY OPPORTUNITIES FOR FINE MOTOR ACTIVITIES/ 'FIDDLY FINGERS'	Threading, cutting, weaving, playdough, Fiddly Finger activities. Malleable area –Continuous provision. Manipulate objects with good fine motor skills . Create Diva lamps. Hold pencil/paint brush/ cutlery. Pencil Grip developed.	Threading, cutting, weaving, playdough, Fiddly Finger activities. Develop muscle tone to put pencil pressure on paper Use tools to effect changes to materials Show preference for dominant hand Engage children in structured activities: guide them in what to draw, write or copy. Teach and model correct letter formation.	Threading, cutting, weaving, playdough, Fiddly Finger activities. Begin to form letters correctly Handle tools, objects, construction and malleable materials with increasing control Encourage children to draw freely. Holding Small Items / Button Clothing / Cutting with Scissors	Threading, cutting, weaving, playdough, Funky Finger activities. Hold pencil effectively with comfortable grip . Forms recognisable letters most correctly formed. Develop accuracy and safety using scissors to cut	Threading, cutting, weaving, playdough, Funky Finger activities. Develop pencil grip and letter formation continually. Use one hand consistently for fine motor tasks. Cut along a straight line with scissors.Start to cut along a curved line.	Threading, cutting, weaving, playdough, Funky Finger activities. Form letters correctly Begin to draw diagonal lines, like in a triangle. Draw with increased accuracy and care Start to draw pictures that are recognisable / Build things with smaller linking blocks, such as Duplo or Lego			
GROSS MOTOR THROUGH OUTDOOR LEARNING IN THE	Cooperation games i.e. parachute games. Climbing – outdoor equipment Different ways of moving to be explored with children. Chalk pictures gross movements outdoor area. Provide regular reminders about thorough handwashing and toileting. Bikes. Beat Baby.	Ball skills- throwing and catching. Climbing. Skipping ropes in outside area Dance related activities Provide a range of wheeled resources for children to balance, sit or ride on, or pull and push. Use a range of small and large apparatus inside and outdoor.(Bikes) Beat Baby	Balance- children moving with confidence. Dance related activities. Provide a wide range of activities to support a broad range of abilities. Mud kitchen, bikes. Beat Baby.	Planting in the outside area. Digging in the sand/soil. Provide opportunities for children to, spin, rock, tilt, fall, slide and bounce. Use picture books and other resources to explain the importance of the different aspects of a healthy lifestyle. Beat Baby.	Obstacle activities children moving over, under, through and around equipment Encourage children to be highly active. Provide opportunities for children to, spin, rock, tilt, fall, slide and bounce. Run, jump, throw and catch. Beat Baby.	Races / team games involving gross motor movements Allow less competent and confident children to spend time initially observing and listening, without feeling pressured to join in. Negotiating space safely. Beat Baby.			
OUTDOOR AREA & WEEKLY PE LESSON	Fundamental skills Key skills covered: Running, jumping, agility	Dance Key skills covered: Agility, Balance, Dance and Culture	Dance Key skills covered: Agility, Balance, Dance and Culture	Gymnastics Key skills covered: Travelling, jumping, rolling, balancing	Fundamental skills Key skills covered: Running, jumping, throwing, catching, agility	Fundamental skills Key skills covered: Running, jumping, throwing, catching, kicking			
	Handwriting - In Reception, children develop pre-handwriting skills and habits and access handwriting patterns. Children are taught the tripod grip to hold their pencil. The children are taught how to form the individual letters according families; long ladder letters, Curly Caterpillar letters, Robot letters and Zig-Zag letters. When ready, children in EYFS will be taught to recognize and begin to form letters in phonic phase.								

S

AUTUMN 1 AUTUMN 2 SPRING 1 SPRING 2 SUMMER 1 SUMMER 2 OVERARCHING THEMES ALL ABOUT THEMES WONDERFUL WINTER! WATCH ME GROW! AMAZING ANIMALS SUMMER 1 SUMMER 2 SUMMER 1 SUMMER 1 SUMMER 1 SUMMER 1 SUMMER 2 SUMMER 1 SUMMER 1 SUMMER 1 SUMMER 1 SUMMER 2 SUMMER 1 SUMMER 2 SUMMER 2 SUMMER 1 SUMMER 2 SUMMER 1 SUMMER 2 SUMMER 1 SUMMER 2 SUMMER 3 SUMMER 1 SUMMER 3 SUMMER

increases their knowledge and sense of the world around them – from visiting parks, libraries and museums to meeting important members of society such as police officers, nurses and firefighters. In addition, listening to a broad selection of stories, non-fiction, rhymes and poems will foster their understanding of our culturally, socially,

technologically and ecologically diverse world. As well as building important knowledge, this extends their familiarity with words that support understanding across domains.

UNDERSTANDING THE WORLD

PEOPLE, CULTURE & COMMUNITIES

THEY WILL BEGIN TO UNDERSTAND AND VALUE THE DIFFERENCES OF INDIVIDUALS AND GROUPS WITHIN THEIR OWN COMMUNITY.

CHILDREN WILL HAVE OPPORTUNITY TO DEVELOP THEIR EMERGING MORAL AND CULTURAL AWARFNESS Identifying their family.
Commenting on photos of their family; naming who they can see and of what relation they are to

them.

- Can talk about what they do with their family and places they have been with their family. Can draw similarities and make comparisons between other families. Name and describe people who are familiar to them.
- Read fictional stories about families and start to tell the difference between real and fiction. Talk about members of their immediate family and community.
- Introduce children to different occupations and how they do their jobs.
- Name and describe people who are familiar to them. People in their local / school community... site manager, office manager, etc
- Talk about members of their immediate family and community Describe family members ... grandparent, older, younger Understand that there are many different types of families
- Awareness of the festival Diwalilook at similarities and differences - other faiths week

 Begin to understand that some places are special to members of their community. Talk about special places they go with their family... places of worship visited by children

Enriching and widening children's vocabulary will support later reading comprehension.

- Fire Safety- Talking about occupations and how to keep safe during Bonfire night celebrations. Link to Fire fighter visit.
- Begin to recognise that people have different beliefs and celebrate special times.
- Develop a knowledge and awareness of other festivals ... Harvest, Hanukkah...
- Road Safety- Talking about occupations and how to identify strangers that can help them when they are in need. Link to Police Visit
- Know how Christians/ Catholics prepare for Christmas during advent. Links to weekly advent assemblies, visit to the crib at Ss. Peter and Paul's and Philomena's RC Church and Advent prayer trail at Holy Apostles and Martyrs RC Church.

- Use images, video clips, shared texts and other resources to bring the wider world into the classroom. Listen to what children say about what they
- Talk about members of their immediate family and community
- Name and describe people who are familiar to them
- Understand that some places are special to members of their community
- Recognise that people have different beliefs and celebrate special times in different ways – Chinese New Year
- Recognise some similarities and differences between life in this country and other countries
- Describe their immediate environment using knowledge from observation, discussion

- Use images, video clips, shared texts and other resources to bring the wider world into the classroom. Listen to what children say about what they see
- Talk about members of their immediate family and community
- Name and describe people who are familiar to them
- Understand that some places are special to members of their community
- Recognise that people have different beliefs and celebrate special times in different ways Easter
- Recognise some similarities and differences between life in this country and other countries
- Describe their immediate environment using knowledge from observation, discussion,

- Describe their immediate environment using knowledge from observation, discussion, nature walks, stories, non-fiction texts and maps
- Know some similarities and differences between different religious and cultural communities in this country, drawing on their experiences and what has been taught in class
- Explain some similarities and differences between life in this country and life in other countries, drawing on knowledge from stories, non-fiction texts and – when appropriate – maps

- Describe their immediate environment using knowledge from observation, discussion, stories, non-fiction texts and maps, trip to the seaside
- Know some similarities and differences between different religious and cultural communities in this country, drawing on their experiences and what has been read in class
- Explain some similarities and differences between life in this country and life in other countries, drawing on knowledge from stories, non-fiction texts and – when appropriate – maps



	AUTUMN 1	AUTUMN 2	SPRING 1	SPRING 2	SUMMER 1	SUMMER 2
OVERARCHING THEMES	ALL ABOUT ME!	FESTIVALS AND CELEBRATIONS	WONDERFUL WINTER!	P WATCH ME GROW!	AMAZING ANIMALS	SUMMERTIME!

Understanding the world involves guiding children to **make sense of their physical world and their community**. The frequency and range of children's personal experiences increases their knowledge and sense of the world around them – from visiting parks, libraries and museums to meeting important members of society such as police officers, nurses and firefighters. In addition, listening to a broad selection of stories, non-fiction, rhymes and poems will foster their understanding of our culturally, socially,

technologically and ecologically diverse world. As well as building important knowledge, this extends their familiarity with words that support understanding across domains.

UNDERSTANDING THE WORLD

PAST & PRESENT

CHILDREN BEGIN TO EXPLORE HISTORY
BY FIRST STARTING WITH THEIR OWN
AND THROUGH READING AND
EXPLORING HIGH QUALITY TEXTS

OUR YEAR IN F2 DISPLAYED IN OUR CLASSROOM THROUGHOUT THE YEAR NOTING KEY EVENTS THAT HAPPEN IN FOUNDATION. DISCUSSION POINT FOR ADULTS AND CHILDREN DISCUSSING PAST, PRESENT AND FUTURE EVENTS.

- Children to begin to make sense of their own life-story and family's history
- Children to begin to comment on images of familiar situations in the past

 a long time ago or a few days ago
- When Mum and Dad, Grandparents were little ... past, history, long ago
- Can talk about what they do with their family and places they have been with their family.
- Through observations listen to children's discussions between themselves regarding their experience of past birthday celebrations and other events.

 Can talk about what they have done with their families during Christmas' in the past.

Enriching and widening children's vocabulary will support later reading comprehension.

- Show photos of how Christmas used to be celebrated in the past.
- Changes in the leaves, weather, seasons,
- Family history what was life like for children's parents / grandparents when they were 4/5 years old what is the same / different?
- Talk about the lives of the people around them and their roles in society

- Comment on images of familiar situations in the past
- Listening to stories and placing events in chronological order.
- Changes in the leaves, weather, seasons,
- Past/present how Chinese New Year is celebrated.

- Comment on images of familiar situations in the past
- Change in living things ourselves and plants
- Changes in the leaves, weather, seasons,
- Listening to stories and placing events in chronological order.
- Changes in ourselveschildren to bring in photographs of when they were younger. Recognise the changes.

- Know some similarities and differences between things in the past and now, drawing on their experiences and what has
- Change in living things animals

been read in class

 Understand the past through settings, characters and events encountered in books read in class and storytelling.

- Talk about the lives of the people around them and their roles in society
- Know some similarities and differences between things in the past and now, drawing on their experiences and what has been read in class
- Understand the past through settings, characters and events encountered in books read in class and storytelling.
- Seaside Compare past and present . What is the same / different?

83	AUTUMN 1	AUTUMN 2	SPRING 1	SPRING 2	SUMMER 1	SUMMER 2
OVERARCHING THEMES	ALL ABOUT ME!	FESTIVALS AND CELEBRATIONS	WONDERFUL WINTER!	WATCH ME GROW!	AMAZING ANIMALS	SUMMERTIME!
UNDERSTANDING	increases their knowledg officers, nurses and firefig technologically and ecol	ge and sense of the world arghters. In addition, listening to ogically diverse world. As we	ound them – from visiting pa o a broad selection of stories,	arks, libraries and museums t non-fiction, rhymes and poem wledge, this extends their fa	ne frequency and range of childrone frequency and range of childrone on meeting important members will foster their understanding miliarity with words that supp	of society such as police gof our culturally, socially,
THE WORLD THE NATURAL WORLD WE ENCOURAGE INTERACTIONS WITH THE OUTDOORS TO FOSTER CURIOSITY AND GIVE CHILDREN FREEDOM TO TOUCH, SMELL AND HEAR THE NATURAL WORLD AROUND THEM DURING HANDS-ON EXPERIENCES.	Can talk about what they do with their family and places they have been with their family. Can draw similarities and make comparisons between other families. Name and describe people who are familiar to them. Identifying their family. Commenting on photos of their family; naming who they can see and of what relation they are to them. Read fictional stories about families and start to tell the difference between real and fiction. Talk about members of their immediate family and community. Navigating around our classroom and outdoor areas. Introduce children to different occupations and how they use transport to help them in their jobs. Seasonal change Autumn – signs of Autumn in stories.	Can talk about what they have done with their families during Christmas' and birthdays in the past. Show photos of how Christmas used to be celebrated in the past. Use world maps to show children where some stories are based. Use the Jolly Postman to draw information from a map and begin to understand why maps are so important to postmen. Discuss occupations. What other occupation would need a map? Share different cultures versions of famous fairy tales. To introduce children to a range of fictional characters and creatures from stories and to begin to differentiate these characters from real people in their lives. Stranger danger (based on Jack and the beanstalk). Talking about occupations and how to identify strangers that can help them when they are in need.	Use images, video clips, shared texts and other resources to bring the wider world into the classroom. What can you see, hear? Listen to children describing and commenting on things they have seen whilst outside, including plants and animals. Nature walks. After close observation, draw pictures of the natural world, including animals and plants Winter – seasonal change, stories, signs of Winter and changes in seasons. Bring the outside in if we get any snow or frost – go out and explore and also bring in watch it melt and explore/describe it. Freezing / melting experiments. Look at the North and South Pole and discuss the contrasting climate and landscape there – what lives there? – animal focus. Discuss weather in different climates.	Trip to our local park (to link with seasons); discuss what we will see on our journey to the park and how we will get there – map work Can children make comments on the weather? Change in living things – Changes in the leaves, weather, seasons Explore the world around us and see how it changes as we enter Spring. Provide opportunities for children to note and record the weather. Draw children's attention to the immediate environment, introducing and modelling new vocabulary where appropriate. Look for children incorporating their understanding of the seasons and weather in their play. Plant plants and look at habitats in the natural world, baby animals and how they live and grow in nature.	Trip to the zoo (to link with our topic); discuss what we will see on our journey to the park and how we will get there — map work Explore a different country. Discuss the contrasting climate, the weather / landscape. Look at the similarities / differences in this country and another. Encourage the children to make simple comparisons. Look at animals that live in the contrasting country and compare with the locality — link t the zoo trip Use bee-bots on simple maps. Encourage the children to use navigational language. Habitats- animals Encourage them to comment on what their home is like. Show photos of the children's homes and encourage them to draw comparisons. Environments — Features of local environment Maps of local area Comparing places on Google Earth — how are they similar/different? Nocturnal animals. Making sense of different environments and habitats	Trip to the seaside (to link with our topic); discuss what we will see on our journey to the park and how we will get there – map work. Look at the environment of the beach / under the sea. What is the landscape like? What lives there – animal focus? Share non-fiction texts that offer an insight into contrasting environments. Listen to how children communicate their understanding of their own environment and contrasting environments through conversation and in play. Introduce the children to recycling and how it can take care of our world. Look at what rubbish can do to our environment and animals. Create opportunities to discuss how we care for the natural world around us Link to trip to the beach. Can children differentiate between land and water?
	Autumn/ Winter	Seasonal Change	Winter Study- Seasonal change	Signs of Spring – Seasonal change	Spring/Summer Seasonal Change	Summer Focus- Seasonal change



OVERARCHING THEMES

AUTUMN 1

AUTUMN 2



SPRING 1

SPRING 2

SUMMER 1

SUMMERTIME

SUMMER 2

UNDERSTANDING THE

PEOPLE CULTURE AND COMMUNITIES

WORLD

RELIGIOUS EDUCATION

OUR RE CURRICULUM AND CATHOLIC ETHOS ENABLES CHILDREN TO DEVELOP A POSITIVE SENSE OF THEMSELVES AND OTHERS AND LEARN HOW TO FORM POSITIVE AND RESPECTFUL RELATIONSHIPS.



Understanding the world involves guiding children to make sense of their physical world and their community. The frequency and range of children's personal experiences increases their knowledge

AND CELEBRATIONS

WONDERFUL * WINTER!

WATCH

and sense of the world around them - from visiting parks, libraries and museums to meeting important members of society such as police officers, nurses and firefighters. In addition, listening to a broad selection of stories, non-fiction, rhymes and poems will foster their understanding of our culturally, socially, technologically and ecologically diverse world. As well as building important

knowledge, this extends their familiarity with words that support understanding across domains. Enriching and widening children's vocabulary will support later reading comprehension.

ME GROW!

RE- The Way the Truth and The Life **God's World**

- Know that God made the world.
- oThink about all the things God has made for us.
- Know that God has asked us to care for the world.
- oThink of ways in which we can help to do this.
- Know that God loves and cares for each one of us. Reflect on what this means

for us.

- Know that God made each one of us different and special.
- Reflect on how we can thank God for everything.

RE- The Way the Truth and The Life **God's Family**

Know that the angel Gabriel asked Mary to be the mother of God's son.

- •Reflect on Mary's reply to the angel.
- Know that in Advent we prepare to celebrate Christmas.
- oThink of ways we can prepare.
- Know the story of the birth of Jesus.
- •Reflect on how important this is for us.
- Know that shepherds were the first to hear about the birth of Jesus.
- •Reflect on the good news they received.

RE- The Way the Truth and The Life

Getting to know Jesus

- Know about the loss and finding of Jesus in the Temple.
- Reflect on the meaning of this event for Mary and Joseph.
- Know that Jesus chose friends to help him.
- Be aware that Jesus wants us to help him.
- Know that Jesus has great love for each one of us.
- Think of ways to show our love for Jesus.
- Know that Jesus healed the man at the Pool of Bethesda.
- Reflect on how Jesus can help us.

RE- The Way the Truth and The Life **Sorrow and Joy**

- Understand that we should try to be kind and not hurt others.
- Reflect on ways to be kind and helpful to others.
- Learn to say sorry when we hurt someone and ask Jesus to help us to do this.
- •Reflect on ways to do this.
- Know that Jesus forgave those who hurt him.
- •Be aware that we can forgive other people when they hurt us.
- Know that Jesus died on Good Friday but that was not the end.
- Be aware that Good Friday is a sad and happy day for us.

RE- The Way the Truth and The Life New Life

- Begin to understand that we celebrate Easter because Jesus rose from the dead.
- Be aware that at Easter we celebrate Jesus is with us.
- Begin to understand that Jesus gives a special gift of joy and peace.
- •Think of how we can give this peace and joy to others.
- Know the story of Jesus going back to his Father in heaven. •Be aware that Jesus is still with
- Know that Mary is the Mother of Jesus and our Mother.

us.

oThink of ways to show our love for Mary.

The Life **Our Joy**

RE- The Way the Truth and

- Know that we belong to our Church family.
- •Be aware that we can all belong to this family.
- Know that the members of the Church are called Christians.
- •Be aware we are all welcome in the church.
- Know why Sunday is a special day for the Church family.
- •Reflect on ways we can pray when we go to church.
- Know about the Sacrament of Baptism.
- Be aware that we are all special friends of Jesus.

SUMMER 1 AUTUMN 1 AUTUMN 2 SPRING 1 SPRING 2 SUMMER 2 OVERARCHING WONDERFUL WATCH AMAZING SUMMERTIME * WINTER! AND CELEBRATIONS ME GROW! **ANIMALS** THEMES Understanding the world involves guiding children to make sense of their physical world and their community. The frequency and range of children's personal experiences increases their knowledge and sense of the world around them – from visiting parks, libraries and museums to meeting important members of society such as police officers, nurses and firefighters. In addition, listening to a broad selection of stories, non-fiction, rhymes and poems will foster their understanding of our culturally, socially, UNDERSTANDING technologically and ecologically diverse world. As well as building important knowledge, this extends their familiarity with words that support understanding across domains. Enriching and widening children's vocabulary will support later reading comprehension. THE WORLD Light: **Materials including** Living things and their **Animals excluding humans Humans:** Forces: • Describe people who are Explore shadows habitats Name and describe animals • Explore how to change changing materials familiar to them Explore rainbows • Explore a range of • Explore the plants in the that live in different habitats. how things work Describe different habitats • Explore how the wind Learn about how to take materials, including natural surrounding natural SCIENCE Earth and space care of themselves can move objects materials environment • Learn about the Earth, • Make objects from • Explore plants and animals Living things and their Explore how objects Sun, Moon, planets and different materials, in a contrasting natural habitats: move in water Sounds: stars including natural materials environment • Explore the animals in the • Listen to sounds • Learn about space travel • Observe, measure and surrounding natural outside and identify the record how materials environment source change when heated • Explore plants and animals Make sounds and cooled in a contrasting natural • Compare how materials environment change over time and in different conditions Seasonal change: Seasonal change: Seasonal change: Seasonal change: Seasonal change: Seasonal change: Play and explore outside • Play and explore outside • Play and explore outside • Play and explore outside in • Play and explore outside • Play and explore outside in all seasons and in in all seasons and in in all seasons and in all seasons and in different in all seasons and in in all seasons and in different weather different weather different weather weather different weather different weather Observe living things Observe living things • Observe living things Observe living things • Observe living things Observe living things throughout the year throughout the year

	AUTUMN 1	AUTUMN 2	SPRING 1	SPRING 2	SUMMER 1	SUMMER 2		
OVERARCHING THEMES	ALL ABOUT ME!	FESTIVALS AND CELEBRATIONS	WONDERFUL *** WINTER!	P WATCH ME GROW!	AMAZING ANIMALS	SUMMERTIME 200		
UNDERSTANDING	Enriching and widening children's vocabulary will support later reading comprehension.							
THE WORLD LINKS TO COMPUTING DESPITE COMPUTING NOT BEING EXPLICITLY MENTIONED WITHIN THE EYFS STATUTORY FRAMEWORK WE PROVIDE OUR CHILDREN WITH OPPORTUNITIES FOR YOUNG CHILDREN TO USE TECHNOLOGY LINKING TO OUR TOPICS.	Healthy Living Drawing pictures of ourselves whiteboard or iPad for mark their ideas.		Light and Da Taking photos in the dark- us and moving images Nico and Nor shadow play-Pupils to stimulate shadow k changing the light sources. Pic collage app-Present information about liand photos.	by positioning objects and	-Peek a zo -EYFS animal n -Infant Encyclopaedia -BBC Science Habitats a - BBC Science - Animals in the - Mark Making- drawin anir - Mark marking with stick Ap - Draw and Tell App- creat mini beasts and record	nusic videos : Nocturnal Animals and the environment ce Animals e local habitat g pictures of different mals cers using Doodle Buddy op e pictures of animals and I the children speaking		

AUTUMN 1

AUTUMN 2

SPRING 1

SPRING 2

SUMMER 1

SUMMER 2

OVERARCHING THEMES

ALL ABOUT











EXPRESSIVE ARTS AND DESIGN

BEING IMAGINATIVE AND EXPRESSIVE - ROLE PLAY



CREATING WITH MATERIALS

PAINTING, DRAWING, 3D MODELLING, MESSY PLAY, COLLAGE, CUTTING, DRAMA, ROLE PLAY, THREADING, CLAY SCULPTURES, DIGITAL MEDIA

LOTS OF LINKS TO FINE MOTOR SKILLS. CHILDREN TO EXPLAIN THEIR WORK TO OTHERS- EVALUATING AND DEVELOPING WORK.



ME GROW!

The development of children's artistic and cultural awareness supports their imagination and creativity. It is important that children have regular opportunities to engage with the arts, enabling them to explore and play with a wide range of media and materials. The quality and variety of what children see, hear and participate in is crucial for developing their understanding, self-expression, vocabulary and ability to communicate through the arts. The frequency, repetition and depth of their experiences are

Role Play:

- · People who help us
- Home Corner

Exploring and developing ideas:

Selects tools and techniques needed to shape, assemble and join materials they are using. (3D junk models)

Drawing:

Create simple representations of events, people and objects.

> - (Self Portraits Artist study-)

3D Sculpture:

Beginning to be interested in and describe the texture of things. Experiments to create different textures.

- (Diva Lamps)

Printing

They recognise, create and describe patterns. -(Rangoli Patterns)

Role Play:

- Fire Brigade
- Santa's workshop

Paint

Captures experiences and responses with a range of media.

(Firework pictures)

fundamental to their progress in interpreting and appreciating what they hear, respond to and observe.

Digital Media

Children recognise that a range of technology is used in places such as homes and schools. They select and use technology for particular purposes.

- (Christmas Cards)

Colour

Chooses particular colours to use for a purpose. Explores what happens when they mix colours. - (2023 Calendar)

Role Play:

- Chinese restaurant
- Little Red Riding Hood Grandma's House

Printing

They recognise, create and describe patterns.

(Chinese New Year of the Rabbit printing)

3D Sculpture:

Beginning to be interested in and describe the texture of things. Experiments to create different textures. (Chinese Lanterns)

Paint

Captures experiences and responses with a range of media.

(Ice painting)

(Painting on foil – Artist Study- Van Gough Starry Night)

Role Play:

- Garden Centre
- **Doctors**

Drawing:

Create simple representations of events, people and objects.

> (Observational drawings/still life daffodils)

Paint

Captures experiences and responses with a range of media.

(Sunflowers – Artist study: Van Gough)

Evaluating and Developing work

Selects appropriate resources and adapts work where necessary.

Printing

They recognise, create and describe patterns.

(Flower print art)

Role Play:

- Safari
- Travel agents

Printing

They recognise, create and describe patterns. (animal prints/patterns)

Paint

Captures experiences and responses with a range of media.

(Illustrator study- the art of Eric Carle- Animals)

Drawing:

Create simple representations of events, people and objects.

(Shadow drawing/observational drawing animals and their silhouettes)

Role Play:

- Seaside
- Ice cream shop

Colour

Chooses particular colours to use for a purpose. Explores what happens when they mix colours.

(Seaside art/seaside landscapes)

Exploring and developing ideas:

Selects tools and techniques needed to shape, assemble and join materials they are using.

(Recyclable art)





OVERARCHING THEMES

AUTUMN 1 AUTUMN 2 ALL ABOUT

SPRING 1

SPRING 2

SUMMER 1

SUMMER 2

WONDERFUL

WATCH ME



AMAZING



SUMMERTIME!

EXPRESSIVE ARTS AND DESIGN

BEING IMAGINATIVE AND EXPRESSIVE

MOVING TO MUSIC. FOLLOWING MUSIC PATTERNS WITH INSTRUMENTS. SINGING SONGS LINKED TO TOPICS. MAKING INSTRUMENTS, PERCUSSION.

CHILDREN WILL HAVE OPPORTUNITIES TO LEARN AND PERFORM SONGS. NURSERY RHYMES AND POETRY LINKED TO THEIR WORK / INTERESTS AND PASSIONS AND DURING BEAT BABY.



ME! AND CELEBRATIONS

The development of children's artistic and cultural awareness supports their imagination and creativity. It is important that children have regular opportunities to engage with the arts, enabling them to explore and play with a wide range of media and materials. The quality and variety of what children see, hear and participate in is crucial for developing their understanding, self-expression, vocabulary and ability to communicate through the arts. The frequency, repetition and depth of their experiences are fundamental to their progress in interpreting and appreciating what they hear, respond to and observe.

Charanga – Me!

Learn to sing nursery rhymes and action songs:

> Pat-a-cake 1, 2, 3, 4, 5, Once... This Old Man **Five Little Ducks** Name Song Things For Fingers

Musical learning focus: Listening and responding to different styles of music Embedding foundations of the interrelated dimensions of music Learning to sing or sing along with nursery rhymes and action songs Improvising leading to playing classroom instruments Share and perform the learning that has taken place

Charanga – My Stories

Learn to sing nursery rhymes and action songs:

I'm A Little Teapot The Grand Old Duke Of York Ring O' Roses Hickory Dickory Dock Not Too Difficult The ABC Song

Musical learning focus: Listening and responding to different styles of music Embedding foundations of the interrelated dimensions of music Learning to sing or sing along with nursery rhymes and action songs Improvising leading to playing classroom instruments Share and perform the learning that has taken place

Charanga - Everyone!

Learn to sing nursery rhymes and action songs:

> Wind The Bobbin Up Rock-a-bye Baby Five Little Monkeys... Twinkle Twinkle If You're Happy... Head, Shoulders...

Musical learning focus Listening and responding to different styles of music Embedding foundations of the interrelated dimensions of music Learning to sing nursery rhymes and action songs Improvising leading to playing classroom instruments Singing and learning to play instruments within a song Share and perform the

learning that has taken place

Charanga - Our World!

Learn to sing nursery rhymes and action songs:

Old Macdonald **Incy Wincy Spider** Baa Baa Black Sheep Row, Row, Row Your Boat The Wheels On The Bus The Hokey Cokey

Musical learning focus Listening and responding to different styles of music Embedding foundations of the interrelated dimensions of music Learning to sing nursery rhymes and action songs Improvising leading to playing classroom instruments Singing and learning to play instruments within a song Share and perform the learning that has taken place

Charanga - Big Bear Funk!

Big Bear Funk is a transition unit that prepares children for their musical learning in Year 1/ages 5-6.

Musical learning focus: Listening and appraising Funk music Embedding foundations of the interrelated dimensions of music using voices and instruments Learning to sing Big Bear Funk and revisiting other nursery rhymes and action songs Playing instruments within the song Improvisation using voices and instruments Riff-based composition Share and perform the learning that has taken place

Charanga - Reflect, rewind, Replay

Consolidates the learning that has occurred during the year. Revisiting chosen nursery rhymes and songs, a context for the History of Music and the verv beginnings of the Language of Music.

Musical learning focus: Listen and Appraise Embed the foundations of the interrelated dimensions of music using voices and instruments Sing and revisit nursery rhymes and action songs Play instruments Improvisation using voices and instruments Riff-based composition Share and perform the learning that has taken place