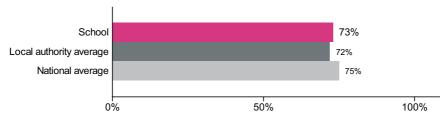
Ss Peter and Paul Catholic Primary School (URN: 105071)

Key stage 1

This is provisional data for 2018/19. CLA data is not currently available, therefore we are not currently publishing breakdowns of data such as disadvantaged which appeared previously. This information will be included in a later release.

Percentage achieving the expected standard or higher in reading

Number of pupils = 49



Percentage achieving the expected standard or higher in reading

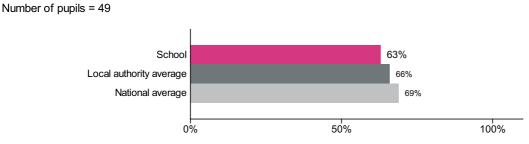
Percentage achieving greater depth in reading

Number of pupils = 49



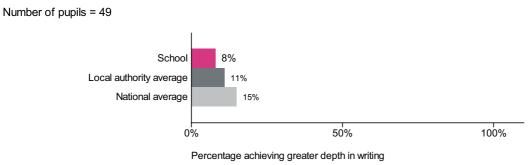
Percentage achieving greater depth in reading

Percentage achieving the expected standard or higher in writing



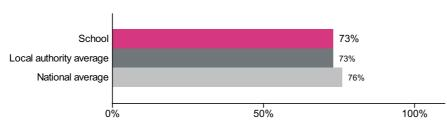
Percentage achieving the expected standard or higher in writing

Percentage achieving greater depth in writing



Percentage achieving the expected standard or higher in maths

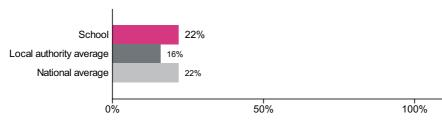
Number of pupils = 49



Percentage achieving the expected standard or higher in maths

Percentage achieving greater depth in maths

Number of pupils = 49



Percentage achieving greater depth in maths